

1.6 GPF ADA Elongated Two-Piece Toilet

Product Features

- Vitreous China
- ADA Compliant, 18" Height
- 2" Fully Glazed Trapway
- Siphon Jet Action Flushing
- Low Consumption of 1.6 GPF
- Available in 12" or 14" Rough-In
- Color Matched Tank Lever
- Available in White or Biscuit

Certifications

ANSI, CSA, IAPMO



| ✓ To Submit | Bowl | Tank | Color | Comments | Bowl Weight | Tank Weight | Rough-In | |
|----------------|----------|----------|-----------|-----------|----------------|----------------|----------|--|
| | MLS10008 | MLS10012 | White | L/H Flush | 51 lbs. | 35 lbs. | 12" | |
| | MLS10027 | MLS10031 | Biscuit | | 51 105. | 55 108. | ١Z | |
| | | | 23.1 kgs. | 15.9 kgs. | 305 mm | | | |
| | MLS10008 | MLS10013 | White | R/H Flush | 51 lbs. | 35 lbs. | 12" | |
| | MLS10027 | MLS10032 | Biscuit | | 51 105. | 55 108. | IΖ | |
| | | | 23.1 kgs. | 15.9 kgs. | 305 mm | | | |
| | MLS10008 | MLS10015 | White | L/H Flush | 51 lbs. | 33 lbs. | 14" | |
| | | | | | 23.1 kgs. | 15.0 kgs. | 356 mm | |



Warranty

1 Year Limited Warranty. See warranty information for more details.

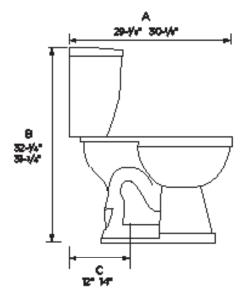
All dimensions listed are nominal. MAINLINE® reserves the right to make product and material changes at any time without notice.

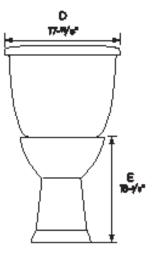
Contact your sales representative for more information or visit our website at mainlinecollection.com

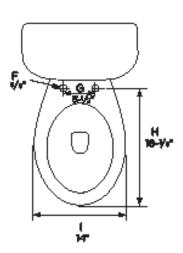
Mainline 1.6 GPF ADA Elongated Two-Piece Toilet | rev. 09-4-2012



1.6 GPF ADA Elongated Two-Piece Toilet







| Bowl | Tank | Α | В | C | D | E | F | G | Н | I |
|----------|----------|---------|---------|--------|-----------|---------|-------|--------|---------|--------|
| MLS10008 | MLS10012 | 29-1/8" | 32-1/4" | 12" | 17-15/16" | 18-1/8" | 5/8" | 5-1/2" | 18-3/8" | 14" |
| MLS10027 | MLS10031 | 25-1/0 | | | | | | | | |
| | | 740 mm | 819 mm | 305 mm | 456 mm | 460 mm | 16 mm | 140 mm | 467 mm | 356 mm |
| MLS10008 | MLS10013 | 29-1/8" | 32-1/4" | 12" | 17-15/16" | 18-1/8" | 5/8" | 5-1/2" | 18-3/8" | 14" |
| MLS10027 | MLS10032 | 23-1/0 | | | | | | | | |
| | | 740 mm | 819 mm | 305 mm | 456 mm | 460 mm | 16 mm | 140 mm | 467 mm | 356 mm |
| MLS10008 | MLS10015 | 30-1/8" | 31-3/4" | 14" | 17-15/16" | 15-1/2" | 5/8" | 5-1/2" | 18-1/2" | 14" |
| | | 755 mm | 806 mm | 356 mm | 456 mm | 394 mm | 16 mm | 140 mm | 470 mm | 356 mm |

All dimensions listed are nominal. MAINLINE® reserves the right to make product and material changes at any time without notice.

Contact your sales representative for more information or visit our website at mainlinecollection.com

Mainline 1.6 GPF ADA Elongated Two-Piece Toilet | rev. 09-4-2012